

# **TENAX ILS UCITS FUND**

# **Monthly Newsletter**

October 2024

<b>Net Asset</b>	Value	per Share	1و
------------------	-------	-----------	----

# EUR I-P ACC HED 1132.24 EUR I DIST HED 992.16 EUR I-P DIST HED 943.59 EUR I ACC 1363.90 EUR I-P ACC 1432.43

### **Investment Objective**

The Tenax ILS UCITS Fund aims to achieve a long-term risk adjusted absolute rate of return and capital growth from investments in insurance-linked securities, being primarily catastrophe (cat-) bonds. Investment in the fund puts your capital at risk and past performance is not a reliable indicator of future results.

Fund Information		EUR Class I-P Acc Hedged - Monthly Performance % IE00BDVK6S99								9					
Investment Manager	Tenax Capital Ltd		Jan	Feb	Mar	Apr	May	Jun	Jul	Aug	Sep	Oct	Nov	Dec	YTD
Manager	Bridge Fund	2022	0.08	0.21	0.08	0.04	-0.30	-0.83	0.14	0.30	-6.59	-0.06	0.58	1.22	-5.24
	Management	2023	1.43	1.32	1.42	1.61	1.83	2.12	1.01	1.89	0.83	1.60	0.90	0.63	17.90
	Limited	2024	1.79	1.19	0.93	0.44	-1.90	1.14	1.87	1.90	0.58	0.43			8.62
Structure	UCITS	EUR Class I Dist Hedged- Monthly Performance % <sup>2</sup> IE00BDVK6Q75						6Q75							
Domicile	Ireland		Jan	Feb	Mar	Apr	May		Jul	Aug	Sep		Nov		YTD
Launched	9th June 2017	2022	0.06	0.18	0.05	0.01				0.27		-0.07	_		-5.55
Base Currency	EUR	2023	1.40		1.39	1.59		2.10	-	1.87		1.57			17.54
Liquidity 1st,	1st,3rd Friday,	2024	1.76				-1.92	_		1.87	1.87	_			9.79
	month end														
Auditor	Deloitte	EUR Class I-P Dist Hedged - Monthly Performance % <sup>2</sup> IE00BDVK6V29							29						
Legal Advisor	Dillon Eustace		Jan	Feb	Mar	Apr	May	Jun	Jul	Aug	Sep	Oct	Nov	Dec	YTD
Administrator	<b>CACEIS Ireland</b>	2022	0.09	0.21	0.08	0.04	-0.30	-0.83	0.14	0.30	-6.59	-0.06	0.58	1.22	-5.24
Administrator	Limited	2023	1.43	1.32	1.42	1.61	1.83	2.12	1.01	1.89	0.83	1.60	0.90	0.63	17.90
	CACEIS Bank,	2024	1.79	1.19	0.93	0.44	-1.90	1.14	1.87	1.90	0.57	0.43			8.61
Depositary Ireland Branch															
	EUR Class I Acc Non-Hedged - Monthly Performance % IE00BDVK6P68								8						
			Jan	Feb	Mar	Apr	May	Jun	Jul	Aug	Sep	Oct	Nov	Dec	YTD
Historical annual performance <sup>3</sup>	formance <sup>3</sup>	2022			2.32			0.01		0.91					0.27
Thistorical armual performance		2023			-1.37		5.41		0.23	3.39	3.18	1.85	-1.86	-0.46	16.58
2023: +17.54%		2024	3.48	1.61	1.22	1.39	-3.12	2.40	1.17	0.01	1.32	2.87			12.90
2022: -5.54%															_
2021: +2.92%		EUR Class I-P Acc Non-Hedged - Monthly Performance % IE00BDVK6T07								_					
2020: +3.81%			Jan	Feb	Mar	Apr	May	Jun	Jul	Aug	Sep		Nov		YTD
2019: -0.83%		_	-0.50			2.26		-0.02		0.82					0.42
		2023	1.84	_	-1.20	-	4.68	0.17	0.29	2.82	_	1.59	-1.39	-0.28	15.29
5 Years to Date: 30.0	%	2024	2.89	1.38	1.06	1.22	-2.40	2.01	1.04	0.10	1.02	2.39			11.16

# **Fund Performance**

The fund regained the mark to market losses in two weeks post Hurricane Milton, aligned with market performance. Unlike immediately after hurricane Ian in 2022 the market was more composed this time around, with very little liquidity around the event. A handful of non-Milton related bonds traded around the event, and once the dust settled the market returned to being heavily skewed to the buy side. Given the suboptimal liquidity and lack of paper offered, we focussed on some short-dated deals to add carry to the portfolio. We favoured bonds that cover US Wind and Earthquake, with the wind portion all but off risk with the Atlantic hurricane season typically quiet in November (and officially ending at the end of the month). Where earthquake was covered, we focussed on senior layers with high return periods to attach the bond. The primary market slowly opened during the month, but as of yet we haven't seen any deals that had material exposure to Hurricane Milton, so we await to see how this business will be priced

<sup>&</sup>lt;sup>1</sup> Values as of October 31, 2024. All figures are stated on a net basis

<sup>&</sup>lt;sup>2</sup> The performance includes cash dividend distributions

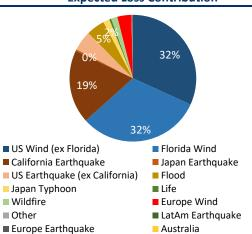
<sup>&</sup>lt;sup>3</sup> Performance refers to ISIN IE00BDVK6Q75 only since it is the most representative share class

at the upcoming renewals. We added small positions in deals covering European wind and California earthquake, as well as a deal from USAA.

#### **Market Update**

Hurricane Milton turned out not to be as bad as initially expected in terms of insurance losses. At one point, it looked as if a direct or slightly north-of-Tampa landfall was on the cards. Had this happened, the industry was likely looking at losses ranging from \$75-100bn. Given the slightly more southern track, the worst-case scenario was avoided. It's still a bit too early to say definitively, but the event should slow down the tightening we observed in the weeks leading up to Milton. The primary market has now re-opened, and we have seen a few transactions. However, none of these included Florida wind coverage, so we do not yet have a benchmark to gauge where spreads are settling for this peril. It's worth noting that generally new deals have settled at or below the low end of guidance, signalling abundance of cash and risk appetite. PCS released their first estimate for Hurricane Helene at \$6-11bn, which is in line with the midpoint consensus, though it excludes flood damage. The National Flood Insurance Programme (NFIP) has reported receiving 54,000 claims. Comparing this to Ian and Harvey (47,000 and 92,000, respectively), it looks as if their reinsurance program will be triggered. If we extrapolate the same average claim amount from Ian and Harvey it suggests the Helene flood loss will be around \$5bn, with their most junior cat bonds kicking in at around \$6bn, Verisk has also estimated Milton at \$30-50bn losses, with next updates expected to be more precise.

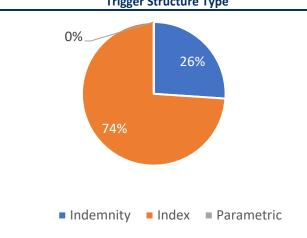
## **Expected Loss Contribution**



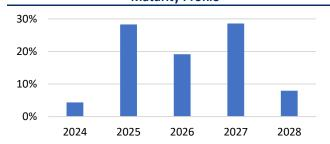
### **Portfolio Summary**

Number of Positions	122
Yield to Maturity	11.3%
Average Mid Spread	6.2%
Collateral Return	4.7%
Modeled <sup>4</sup> Expected Loss	2.5%
AUM, EUR million	111.3
Average Life	1.4 years

#### **Trigger Structure Type**



## **Maturity Profile**



**Investment Manager** 

Massimo Figna figna@tenaxcapital.com



**Toby Pughe** tpughe@tenaxcapital.com



Marco della Giacoma dellagiacoma@tenaxcapital.com



<sup>&</sup>lt;sup>4</sup> Modeled expected loss as calculated at issuance from the relevant risk modeling firm (RMS, AIR, CoreLogic)

This financial promotion is issued by Tenax Capital Limited ("Tenax") which is authorised and regulated by the Financial Conduct Authority ("the FCA"). This document is only made available to professional clients and eligible counterparties as defined by the FCA and also to persons of a kind to whom the Fund may lawfully be promoted by an authorised person by virtue of Section 238(5) of the Financial Services and Markets Act 2000 (Exemption) Order 2001 and COBS 4.12.1R. Any other person who receives this document should not rely upon it. The information contained herein (the "Information") is for illustration and discussion purposes only. It is not, and may not be relied on, as investment advice or as an offer to sell or a solicitation of an offer to buy any security, including any investment or any interest in any fund or other security. Nor is it to be construed as a marketing communication in any jurisdiction where Tenax is not authorised to conduct investment business. The information is not sufficient to form a basis for deciding to make any investment. It does not contain material information which may be relevant to any decision to invest, including specific information pertaining to an investment in the relevant securities and important risk disclosures. There can be no assurance and no representation, express or implied, is made that the information is accurate. The information is provided as of the date indicated, is not complete, is subject to change, and no obligation is undertaken to revise or update it. Any offer or solicitation of any investment in any security may be made only by delivery of the relevant confidential offering documents. Past performance is not indicative of future results and the value of your investment may go down as well as up. There can be no assurance and no representation is made that the strategy will make any profit and a total loss of principal may occur.

Prior to making any decision to invest in any fund, you are advised to obtain the fund's offering documents, to perform your own independent review (in consultation with you own legal, tax, accounting and other advisors) of those materials, the fund, the fund manager as well as any performance data available to you. An investment in a fund may not be suitable for all investors. Any offer or solicitation of an investment in any securities may be made only to qualified investors in accordance with applicable law.

The Fund is organised under the laws of Ireland and authorised by the Central Bank of Ireland as UCITS for the purposes of the UCITS Regulations. Investment in the fund is only open to 'Qualified Investors', as defined in the Fund Prospectus. Any decision to invest must be based solely on the information contained in the Company's Prospectus, Key Investor Information Document and the latest half-yearly report and unaudited accounts and/or annual report and audited accounts. Investors should read the fund specific risks in the Key Investor Information Document and the Company's Prospectus, which are available from the Investment Manager.

In providing the information, no action has been taken to qualify any potential investor, in any jurisdiction, including without limitation in the United States under the Securities Act of 1933 or the US Investment Company Act of 1940. The Fund's shares are not, and will not be registered under the US Securities Act of 1933, as amended, or qualified under any applicable state securities statutes. The Funds are not, and will not be registered as investment companies under the US Investment Company Act of 1940, as amended.

Past performance is not indicative of future results. The value of your investment may go down as well as up, and you may not receive upon redemption the full amount of your original investment. Participation in the Fund(s) should only be made by persons with experience of participating in unregulated schemes and any other person who receives this document should not rely upon it.

This is a marketing communication. Please refer to the Tenax ILS UCITS Fund prospectus supplement and to the Key Investor Information Document (KIID) before making any final investment decisions. A copy of the English version of the prospectus of the Fund and where relevant the KIID relating to the Fund may be obtained online from http://www.tenaxcapital.com/ or alternatively obtained via email upon request by contacting the Head of Compliance & Risk at blagden@tenaxcapital.com. A summary of investor rights associated with an investment in the Fund is available online in English at http://www.tenaxcapital.com/ or it may be obtained upon request via email by contacting blagden@tenaxcapital.com. A decision may be taken at any time to terminate the arrangements made for the marketing of the Fund in any EEA Member State in which it is currently marketed. In such circumstances, Shareholders in the affected EEA Member State will be notified of this decision and will be provided with the opportunity to redeem their shareholding in the Fund free of any charges or deductions for at least 30 working days from the date of such notification.

If you have received this material from Haven Green, it has been provided by one or more of the regulated entities as set out below:

For Professional Investors in EEA:

Haven Green Investment Management Limited ("HGIM"), a MiFID regulated investment firm, authorised by the Central Bank of Ireland.

For Professional Investors in the UK:

Haven Green's partner entity, Mayer Park Capital Limited, an Appointed Representative of Kroll Securities Limited, authorised and regulated by the Financial Conduct Authority (FCA).

For Professional Investors in Australia:

3PD Pty Limited ACN 64rr2 919 926 is licensed with Australian Financial Services licence No. 532567 for wholesale investors only.

For the avoidance of doubt, any disclaimers included within the material apply equally to Haven Green.

## www.tenaxcapital.com

Please visit our website where you can obtain further information about Tenax Capital and the Tenax ILS UCITS Fund, including downloads of previous newsletters.

## TENAX CAPITAL LTD

Registered Office: Dominican House, 4 Priory Court, Pilgrim Street, London EC4V 6DE, United Kingdom

Telephone: +44 20 7003 8700 Fax: +44 20 7003 8701 Url: www.tenaxcapital.com

Registered in England and Wales No.5193344 Authorised and regulated by the Financial Conduct Authority